

## High Rate Range VRLA



### SEALED VRLA MONOBLOC AGM BATTERIES



## VALVE REGULATED LEAD ACID BATTERY

6V 411WATTS/CELL @ 15MIN to 1.67 VPC 6V 120AH @ 10 HR to 1.80VPC 6V 130AH @ 20 HR to 1.75VPC FOR APPLICATION:

## UPS SWITCHGEAR INDUSTRIAL DC POWER

Cne-way relief valve, Explosion Resistant.

Patented long life alloy having the lowest calcium levels industry-minimizing grid growth, reducing gassing, and extending battery life.



### **Innovative Features**

- 12 years design life in float applications @ 25°C(77°F).
- 🖽 UL Recognized component.
- The Valve regulated lead acid battery (VRLA).
- ☆ High-Compression Absorbed Glass Mat technology (AGM) for greater than 99% recombination efficiency.
- Proprietary Fixed Orifice Plate Pasting technology applying active materials on both sides of the grid for consistent cell-to-cell performance, higher capacity and uniform grid protection.
- 🗂 Operates at a low internal pressure.
- Heavy duty threaded copper alloy terminals for ease of assembly, reduced maintenance and increased safety.
- Advanced lead tin calcium alloy, reduces grid corrosion and promotes long battery life.
- Over-sized, through the partition inter-cell welds provide low resistance connections, with minimal power loss.
- Flame arresting, low pressure safety release venting system for individual cells, recognized per U.L. 924.
- E Horizontal or vertical operation.
- Multicell design for ease of installation and maintenance.
- Standard: Reinforced ABS (UL 94HB) container and cover Optional: Flame-retardant reinforced ABS case and cover compliant with U.L.94 V-0 with an Oxygen Limiting Index of greater than 28%.

6 VOLTS - 411WATTS @ 15 MIN RATE											
Constant Power Discharging Ratings - Watts Per Cell @ 25°C (77°F)											
End Point Volts/Cell	5min	10min	15min	20min	30min	40min	45min	50min	60min	90min	
1.67	683	514	411	357	276	222	205	189	177	131	

### For UPS / Switchgear / Industrial DC Power













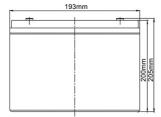
www.everexceed.com

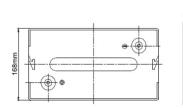
#### Copyright © EverExceed Corporation. All rights reserved.

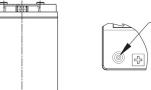
# High Rate Range VRLA

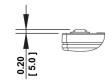


#F-M6









#### Length : 193mm Width : 168mm Height : 205mm

Electrical Specifications									
Cells Per Unit Voltage Per Unit		tage Per Unit Weight		Maximum Discharge Current	Short Circuit Current	Ohms Imped 60 Hz( $\Omega$ )			
3	6.42	35.2lbs 16.0kg	SG = 1.300	762Amps	4500 Amps	0.0030			

Capacity	411Watts per all at the 15 minute rate to 1.67 volts per cell at 25°C (77°F). 120Ah @ 10 hr. rate to 1.80 volts per cell @ 25°C (77°F). 130Ah @ 20 hr. rate to 1.75 volts per cell @ 25°C (77°F).
Applicable Operating Temperature Range	-40°F (-40°C) to +158°F (70°C).
Ideal Operating Temperature Range	+68°F (+20°C) to +82.4°F (28°C).
Floating Charging Voltage	6.75 to 6.90 VDC/unit Average at 25°C (77°F).
Recommended Maximum Charging Current Limit	C/5 amperes (26.0 amperes @ 100% depth of discharge) @ 20 hr. rate to 1.75VPC.
Equalization and Cycle Service Charging Voltage	7.20 to 7.40 VDC/unit Average at 25°C (77°F).
Maximum AC Ripple (Charger)	0.5% RMS or 1.5% P-P of float charge voltage recommended for best results. Maximum voltage allowed = 1.4% RMS (4% P-P). Maximum current allowed = 6.49 amperes RMS (C/20) to 1.75VPC.
Self Discharge	EverExceed High Rate Range batteries may be stored for up to 12 months at 25°C (77°F) and then a freshening charge is required. For higher temperatures the time interval will be shorter.
Accessories	Inter unit connectors racks and cabinet systems are available.
Terminal: Inserted	Threaded copper alloy insert terminal
Terminal Hardware Initial Torque: Inserted Terminal	9 N-m

	Constant Power Discharging Ratings - Watts Per Cell @ 25°C (77°F)											
End Point Volts/Cell	5min	10min	15min	20min	30min	40min	45min	50min	60min	90min		
1.75	647	472	377	334	259	212	196	179	168	126		
1.70	673	496	396	347	269	217	202	185	173	130		
1.67	683	514	411	357	276	222	205	189	177	131		

	Constant Current Discharging Ratings - Ampere Per Cell @ 25°C (77°F)											
End Point Volts/Cell	1hr	2hr	3hr	5hr	8hr	10hr	12hr	20hr	24hr	72hr		
1.85	76.7	44.3	32.7	21.3	14.1	11.5	9.84	6.17	5.21	1.86		
1.80	82	47.7	34.1	22.2	14.7	12.0	10.3	6.41	5.41	1.93		
1.75	85.3	48.8	35.1	22.6	15.4	12.3	10.4	6.49	5.49	1.94		

Note: Batteries to be mounted with 0.39 in (1.00 cm) spacing minimum and free air ventilation.

Specifications subject to change without notification.



#### **Copyright © EverExceed Corporation. All rights reserved.**

www.everexceed.com